# kutxabank Fixed Income Investor Presentation

August 2021

## Disclaimer

This document, its content, its annexes and/or amendments (the "Document") has been made up by Kutxabank, S.A. ("Kutxabank") for information purposes only and does not constitute, nor must it be interpreted as, an offer to buy or sell, any securities, futures, options or other financial instruments. None of the information contained in this Document constitutes a recommendation of investment, or legal, tax or any other type of advise and it should not be relied upon to make any investment or decision. Any and all the decisions taken by any third party as a result of the information contained in this Document, are the sole and exclusive risk and responsibility of that third party and Kutxabank shall not be responsible for any damages drove from the use of this document or its content.

The facts and opinions included are furnished as to the date of this Document and are based on Kutxabank's estimations and on sources believed to be reliable by Kutxabank but Kutxabank does not warrant its completeness, timeliness or accuracy. The facts, information and opinions contained in this Document are subject to changes and modifications.

This Document has at no time been submitted to the Comisión Nacional del Mercado de Valores (CNMV – the Spanish Stock Markets regulatory body) for approval or scrutiny. In all cases its contents are regulated by the Spanish law applicable at time of preparation, and it is not addressed to any person or legal entity located in any other jurisdiction. For this reason it may not necessarily comply with the prevailing norms or legal requisites as required in other jurisdictions.

This Document may contain declarations which constitute forward-looking statements and referents to Kutxabank's current intentions, believes or expectations regarding future events and trends which under no circumstances constitute a warranty as to future performance or results.

This Document has been furnished exclusively as information and it must not be disclosed, published or distributed without the prior written consent of Kutxabank. Any failure to observe this restriction may constitute a legal infraction which may be sanctioned by law.

# 1H 2021 Fixed Income IP CONTENTS

Group overview Kb's performance under COVID scenario

Recent Financial developments

Asset quality Capital & Funding

# 1H 2021 Fixed Income IP CONTENTS





#### 170 years creating economic and social value through a distinctive way of doing

ььк 🖯 🖛 Vital

Kutxabank ("Kb") is a retail-focused banking Group, concentrated in the wealthy region of the Basque Country and with selected presence in the rest of the Spanish market, especially in Madrid and Catalonia.

Kb is owned by three Banking Foundations – bbk, Kutxa and Vital– promoting a firm **sustainable approach to banking**. Proceeds from Kb's profitability serve the long-term viability of the business by strengthening the bank's solvency and boosting socially cohesive and economically efficient projects.



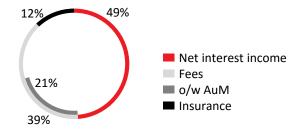


#### Solid and sustainable business model built around key franchises

Branch share in key markets (%)<sup>1</sup>

€65.1bn of assets Kb operates through local-customers proximity-oriented model that has led to its success in building strong franchises with remarkably high market shares The Group also has significant specialised units that complement the banking business and provide the bank with a meaningful income diversification profile

Income diversification (1H21)



**2.4Mn** of customers

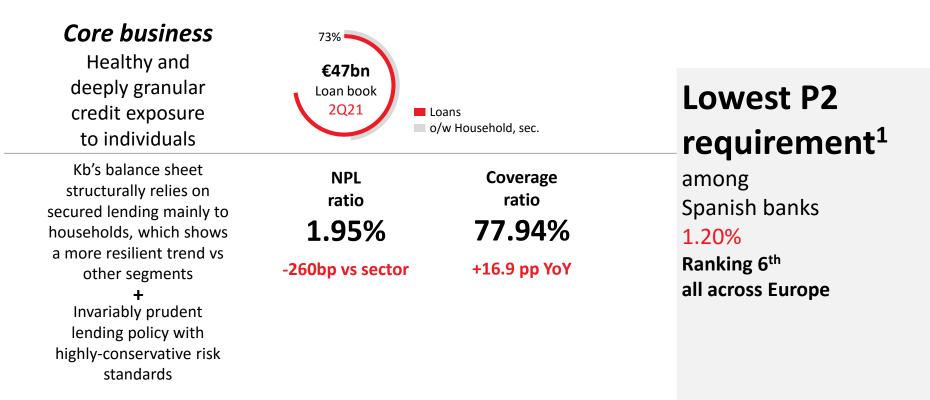
5,210 employees

799 branches





#### Always preserving values whose goal is the quality of the assets



<sup>&</sup>lt;sup>1</sup> Maintaining the requirement of the 2019 SREP decision.



## Balance-sheet composition (2Q21)

<ul> <li>billion of Euros</li> <li>Cash&amp;CB</li> <li>Loans and advances</li> <li>Debt instruments</li> <li>Equity instruments</li> <li>Tangible assets</li> <li>Other assets</li> <li>TOTAL</li> </ul>	NAV 4.8 47.3 6.7 1.9 0.8 3.7 65.1	% 7.3% 72.6% 10.2% 2.9% 1.2% 5.8% <b>100.0%</b>	Loans to TA 73% o/w 78% Retail	Deposits/TA 72% o/w 86% Retail		lion of Euro Equity Deposits ECB fundir Capital ma Rest of lial <b>TOTAL</b>	ng Irkets funding	NAV 6.3 47.1 6.2 2.7 2.8 <b>65.1</b>	% 9.7% 72.3% 9.5% 4.1% 4.4% <b>100.0%</b>
Loans by business segment	Gross	%	YtD	Deposits breakdown	Gross	%	YtD		
Private sector	43.2	90.0%	4.6%	Private sector	42.9	91.3%	1.9%		
o/w Households	34.1	70.9%	3.5%	o/w Retail	40.6	86.4%	2.4%		ish
o/w SMEs	3.0	6.2%	-4.0%	o/w Non-FIN Corp	2.0	4.2%	-3.5%		.4%
o/w Non-FIN Corp	4.8	10.0%	10.1%	o/w FIN Corp	0.3	0.7%	-22.7%	+2.5	% YTd
o/w RED and others	1.3	2.8%	32.6%	Public sector	4.1	8.7%	22.0%		
Public sector	4.8	10.0%	22.3%	TOTAL	47.0	100.0%	3.6%	<b>2</b> Q21	4Q20
TOTAL	48.0	100.0%	6.3%						



## Highly liquid and conservative well-sized ALCO portfolio

One of the lowest percentage of Fixed Income on balance sheet among main Spanish banks.

Diversification and prudent asset allocation credit metrics to moderately supplement the Net interest income.

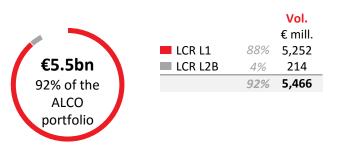
#### ALCO portfolio to Total assets<sup>1,2</sup>

Bk1		34.5%
Bk2	25.8%	•
Bk3	20.9%	
Bk4	20.2%	
Bk5	17.6%	
Bk6	15.0%	
Bk7	12.5%	
Bk8	10.2%	
Bk9	10.1%	
Kb	9.1%	
Bk10	8.2%	

12222	
€5.9bn 9.1% to TA 2Q21	

		Vol. € mill.	Yield %	WAL Yr	Duration Yr	
Govies	84%	5,002	1.4	4.9		
SSA	4%	250	2.4	3.9		
Corporates	5%	312	0.5	3.7		
Fin-unsec	6%	369	1.8	4.4		(9)
		5,932	1.4	4.8	3.1	
■ o/w HTC&S	66%	3,892	1.6	4.3	2.6	
🔅 o/w HTC	34%	2,040	1.1	5.9	4.5	

#### Primarily invested in HQLAs



 <sup>1</sup> Own elaboration based on publicly available information from entities (1Q21).
 <sup>2</sup> Spanish banks included by EBA: Santander, BBVA, Caixabank, B. Sabadell, Bankinter, Abanca, Ibercaja, Unicaja, Liberbank and Cajamar.

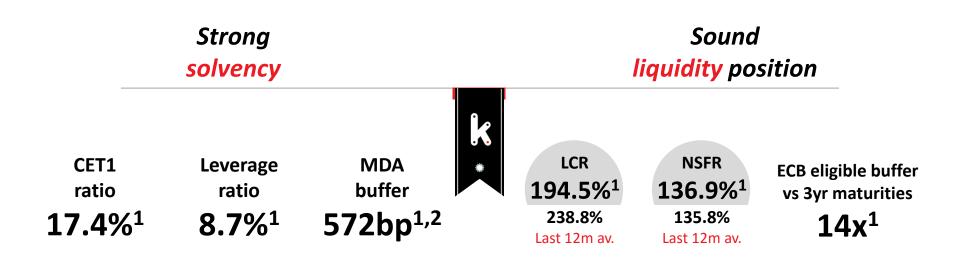
#### +€1.6bn Industrial portfolio

ALCO portfolio also supplemented by equity instruments focused on wellestablished industrial sectors providing geographic and income diversification to the banking business

> 67% LCR compliance (= HQLA)



## Financial strength as hallmark



<sup>1</sup> Data as at 2Q21.

<sup>2</sup> Calculated as the difference between phased-in total capital ratio (17.4%) and overall capital requirement for 2021 (11.7%).



#### Last EBA EU Transparency Exercise

Kb's core capital remains at the top, together with other key indicators

<b>Top-class</b> financial strength			0	Fully loaded CET1	Leverage ratio	NPL ratio	Efficiency ratio
<b>1</b> st	k		16.6	1	1	1	2
	Bk2	1		2	4	10	11
16.6%	Bk3	1		3	5	5	6
FL CET1	Bk4			4	9	11	8
2Q20	Bk5	1		5	6	12	5
	Bk6			6	2	3	7
	Bk7			7	7	6	9
	Bk8			8	8	7	10
	Bk9			9	11	8	12
	Bk10			10	12	2	1
	Bk11	1		11	10	4	3
	Bk12	1		12	3	9	4
	ES av	11.8					
	EU av		14.7				

<sup>1</sup> Spanish banks included by EBA: Santander, BBVA, Caixabank, Bankia, B. Sabadell, Bankinter, Abanca, Ibercaja, Unicaja, Liberbank and Cajamar.



A unique corporate model that returns 100% of its profits to society

Based on a sustainable business model embedding ESG criteria

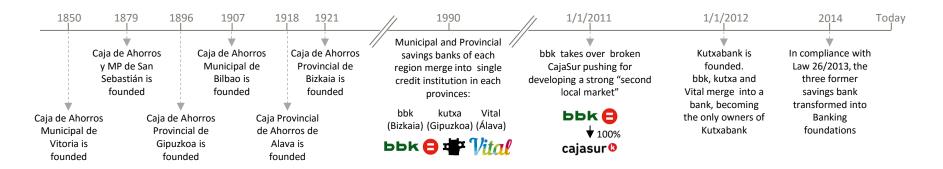
With a governance in line with **market best practices** 



## A singular case in the Spanish Financial System where 100% of the shareholders are banking foundations

It is only thanks to its prudent management that it is able to maintain this structure







Kb is the only bank whose dividends serve entirely for the purpose of carrying out activities and projects of the shareholders respective Social Work

While retained earnings contribute to reinforce solvency and hence the sustainability of its business

#### Main strategic lines of the three Shareholders

- Active maturity
- Family and childhood
- Training and employment promotion
- Dependency and disability
- Efficiency, proximity and social profitability
- Strengthening of the third sector
- Culture, creativity and innovation

- Stake in regional strategic companies
- Social activity development and cooperation initiatives
- Environmental awareness space: *Ekogunea*
- International center for contemporary culture: *Tabakalera*
- Exhibits: Kubo-Kutxa
- Interactive science museum: Eureka!
- Cancer institute: Onkologikoa

- Equality, Cooperation, Immigration and Youth: Cuadrillas de Álava
- Labour integration
- Entrepreneurship, research and innovation
- Values education
- Sport and culture
- Environmental and cultural heritage commitment

# More than €800 million in dividends since 2012



**G**) criteria integrated into the mission, vision and values of an entity with a very solid, reliable and successful business model

Values

Proximity

kutxabank (

#### Mission

Kutxabank promotes a sustainable creation of economic and social value, through an advanced, innovative and high-quality financial offer



#### Vision





Highly committed to the economic, social and environmental development of its **home territory**, being the main promoter of the Basque financial ecosystem

Kb's banking activity is complemented by the Group's Financial subsidiaries rooted in the **Basque Country** 

#### Updated figures from the latest study released in 2021

**Contribution in the Basque Country** through direct, indirect and induced impact

Corporate activity	+financing activity	Contributing to the maintenance over
1.0% of GDP	11.6% of GDP	120,000 jobs
over €200 million in taxes		ain <b>€3,300 million</b> of untry's revenues



## ...but also in **Andalusia and Spain** as a whole

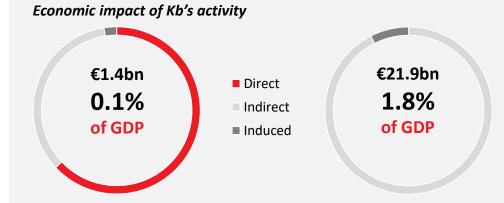
standing out as one of the companies with the highest **tax contribution**, which makes us one of the relevant companies in generating and sustaining added value in the economy



Helping to support €8.9bn of the total Spanish tax collection

#### Updated figures from the latest study released in 2021

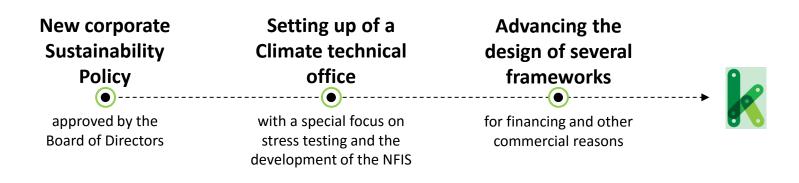
Kutxabank generates the 0.1% of Spanish GDP, while helping to sustain a 1.9% of it. **This percentage rises to 12%** in its operating areas.





After 170 years of history, ESG principles are in the institution's DNA

## Latest developments in governance of the ESG dimension





Keeping the focus on economic, social and environmental issues

#### 2019-21 Strategic Plan main initiatives

Organization of corporate volunteering

Adaptation in non-accessible offices and ATMs

Improvement in the consumption of the entity's energy resources

Encourage and provide training to customers

Raising staff awareness on waste reduction

Improving IT, data protection and physical security

MAIN TARGETS 2021

Electric Energy Consumption 100% renewable Carbon footprint 80% reduction



## Green & Sustainable new products YtD

#### Top 5 impacted regions by the initiative **Basque Country** Catalunya 21.7% **SME&Corporates** Consumer 5.3% 197k 226k lending loans 25.8 27.0 67.4% 71.8% >€600Mn X3.5 vs 1H20 Madrid 30.3% 235k 25.9 68.6% **New Insurance** Cordoba&Jaen Policies 1 out of 4 9.3% 207k 941 new mortgages 24.2 70.4% are green >€500Mn MAP KEY Region Valencia Geographic distribution (%) 8.3% Loan av. Size (thousands) 187k Loan av. Life (years) 26.2 OLTV (%) 71.0%

Fixed Income Investor Presentation\_August 2021 20

Action map: green residential mortgages



#### Other recent initiatives

# Kb reduces its CO2 emissions

During 2020 Kutxabank has substantially reduced the CO2 emissions generated by its corporate activity, thus consolidating its position as a leading reference in the field of environmentally sustainable companies.

Since 2018 Kutxabank has reduced its carbon emissions by 84.3%, going from the 8,114 tons generated in 2018, to the 1,272 tons emitted in 2020. This reduction is largely due to the entry into force on January 1, 2020 of a contract with Iberdrola so that about 800 bank branches and all of the Kutxabank Group's work centers are supplied exclusively with green electricity.

# **Corporate volunteering**

•

kutxabank empresas

As every year, Kutxabank, in collaboration with the Blood Donors Association of Gipuzkoa, organizes blood draws in San Sebastian.

The collection is aimed at employees of the Group.

Kutxabank wants to play an active role in channeling Next Generation EU funds to value-adding projects for the Basque Country. Several initiatives have been launched to keep customers up to date, ie. the incorporation of a digital platform that allows customers to perform a self-diagnosis to locate those aids that are relevant to their structure and needs.

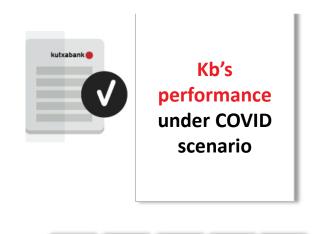
Next Generation

funds

# Forest management

During 2021 Kutxabank will replant more than 83 hectares in the forests it manages with the collaboration of Basoinsa and the Forest Owners Association of Gipuzkoa. Cleanup is another of the important actions carried out annually. In 2020, around 94 hectares were cleared, and the goal is to clear 128 hectares in 2021. Kutxabank manages a total area of 1,086.45 hectares of forest, located in Araba, Bizkaia and Gipuzkoa, which accommodates a wide variety of ecosystems rich in biodiversity. Of the total area managed, Kutxabank owns 971.72 hectares, which have more than 570,000 trees that absorb 13,656 tons of carbon dioxide.

# 1H 2021 Fixed Income IP CONTENTS





Kutxabank has maintained at all times a strict protocol to protect employees and customers which allows to keep **100% of branches open**.

Closely monitoring the evolution of the pandemic for **agile and effective implementation of any new health recommendation**.

Continuing to strengthen the digital content provided to boost its commercial development.

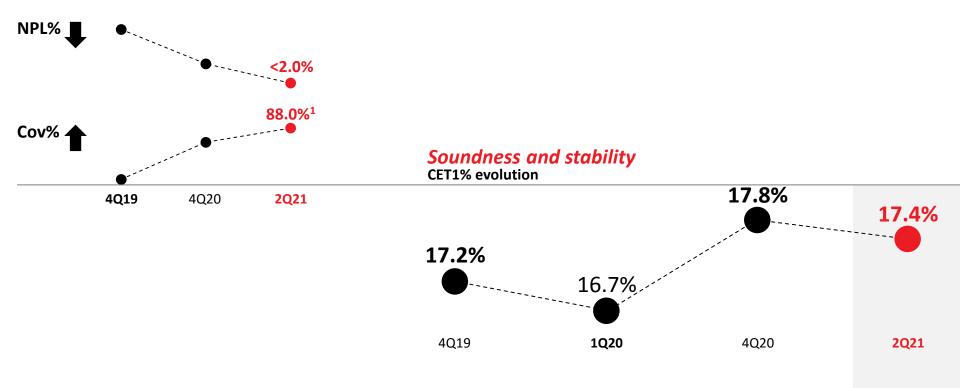
#### This pro-active response to the crisis has led to ...

- Recovery of key product activity up to record levels
- Excellent performance of the Group's AM
- New steps forward in the clean-up of NPE

# Back on track



Working to be part of the solution by preserving its values and characteristic way of doing



<sup>1</sup> Including Prudential Coverage of NPE. Excluding these extra provisions NPL coverage level stands at 77.94% in 2Q21.



#### Digitalization being a fundamental pillar

Although the digitalization process is well advanced, we continue to work on new developments daily

# Kutxabank goes with you as far as you want and as close as you need

#### **New initiatives**

- Extension of the functionalities of digital onboarding and aggregation service
- Enhancement of online operations in funds, car loans, green loans, delegated portfolios, Baskepensiones, and contracting and conversion of OK accounts
- Broadening of the Omni-channel Digital Signature (ODS) in funds and pension plans
- Implementation of WhatsApp Mortgages profile
- New operational functionalities in digital banking for Companies
- Launching and promotion of Bizum for Businesses



The advances in digitalization have led to significant growth in digital customers

Digital clients 55.5% which account for <85% of the Gross margin

Digital leads in mortgages<sup>1</sup>

27.0%

Active users of Mobile banking

41.8%

+8pps YoY

Digital sales **x1.7** 2Q21 vs 2Q20

Digital formalisation of consumer products

30.9%

Customer experience assessment

4.2 out of 5

# Fixed Income Investo Kb's performance under COVID scenario

At the same time focused on supporting our customers by providing access to financing and payment facilities, and *collaborating with the Banking Foundations* in initiatives to support affected groups

# We're here so you can stay home

# Financial support for families, businesses and companies


- Debt Moratorium for families and vulnerable groups
- ICO and Elkargi<sup>1</sup> loans
- Advance of unemployment benefits
- Unemployment Benefit in Pension Plans for those affected by economic lockdown
- Advance payment of social security pension
- Easing of requirements to qualify for OK accounts conditions
- Credit card debt deferral
- Reduction of the period of payment to suppliers to less than 15 days

#### Measures aimed at continuing to provide an essential service for the economy

- 100% of branches open maintaining a strict protocol to protect employees and customers
- Cost free in cash withdrawals across the entire euro6000 ATM network
- Extension of contact less card limit without PIN
- Reinforcement of remote banking and means of payment operations
- Enhancement of personalized remote management
- Strengthening of remote and digital channels

<sup>1</sup> Elkargi is a Basque mutual guarantee society. Kb is also involved in additional guarantee lines promoted by other regional governments.

# 1H 2021 Fixed Income IP CONTENTS





Key product Activity reaches new highs again

New mortgage production

€2.3bn

1H21

o/w €524Mn <u>Green</u> 1 out of 4 Excelent performance of the Group's AM

> Investment funds taking +1.4bn 1H21

Market share all across Spain

+30bps

YoY

Asset quality improvement

NPLs reduction ▼€387Mn

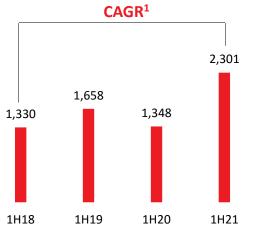
YoY

Texas ratio **31.3%** 2021



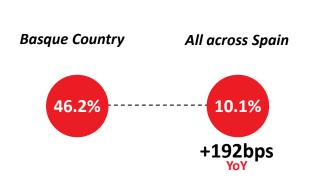
#### Business positive trends consolidate and new production continues beating expectations





+20.1%

Growth remains focused on high credit quality customers from its home markets and selectively in wealthy specific urban areas of Spain.



Market share<sup>2</sup>

<sup>1</sup> Constant Average Growth Rate of Residential mortgages new production in the last 3 years. <sup>2</sup> Data as at March 2021.

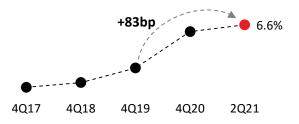




The Group's AM reinforces its relative position in the market

AM in Spain authorised by the securities market commission to market all products under the SRI label

Investment funds market share evolution



Most recent performance

Investment funds taking<sup>1</sup> +€1.4bn in 1H21

10% share

<sup>1</sup>Includes Fineco, Kb's private banking specialised unit.

kutxabank

gestion



*Insurance business* contribution increases well above the previous year outperforming the sector



Insurance premium portfolio evolution

Home insurance +15.9% YoY

vs +5.2% sector

Life-risk insurance +18.1% yoy

vs +5.2% sector

Payment protection +21.0% YoY

vs +17.3% sector

Death insurance +45.1% Yor

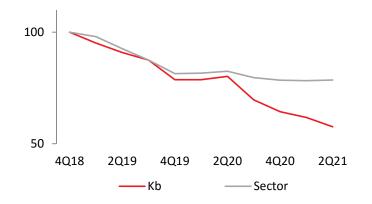
vs +3.9% sector



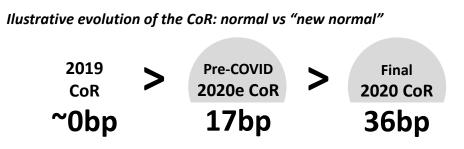
### Still no pressure from new doubtful loans

Stock of doubtful loans continues to decline in Kb where the cumulative decrease in the last two years is higher than 40%.







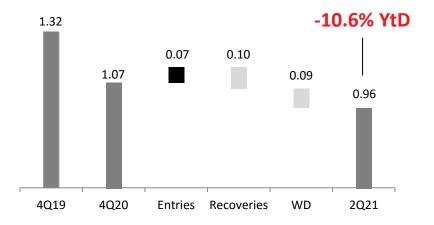


<sup>1</sup> Data as at 2Q21.

<sup>2</sup> Prudential Coverage of Non-Performing Exposures as a result of the implementation of the SSM recommendation applicable to all European Institutions under direct supervision of the SSM for the deduction from Solvency of the value of the legacy NPEs, according to a specific calendar ending in 2024.



### Stock of doubtful loans decreases in all business segment



Doubtful loan stock<sup>1</sup> evolution YoY (billion of euros)

#### Risk migration 2Q21 vs 1Q21

All business segments show stable to positive risk migration trends. Going a step further in terms of prudence, any extension in the term of COVID aid has been categorized as Stage 2, which is reflected in the observable increase of S2 in Non-FIN Corporates.

	ST1		ST2		ST3	
_	EAD <sup>2</sup> %	2Q-1Q	EAD%	2Q-1Q	EAD%	2Q-1Q
Households	94.0%	0.2%	4.2% 🔴	-0.1%	1.8%	•-0.2%
Public sector	99.6%	0.1%	0.2% 🕿	0.0%	0.1%	≈ 0.0%
Non-FIN Corp	83.6%	-2.9%	12.4% 🔴	3.5%	4.0%	•-0.6%
FIN-Corp	99.8%	0.0%	0.1% ≈	0.0%	0.1%	≈ 0.0%

<sup>1</sup> Stock of doubtful loans evolution does not include doubtful contingent exposures amounting to €24 million. <sup>2</sup> Exposure At Default.



<b>Recent Financial</b>	devel	opments
-------------------------	-------	---------

P&L summary (million of Euros)	1H21	1H21vs1H20
Net interest income	275.8	1.2%
Net Fees+Ins. business	288.6	16.8%
Core banking business	564.4	8.6%
Income from equity instr.&equity method	35.1	-5.1%
Trading income	-0.6	-86.1%
Other operating income	-24.6	25.8%
Gross margin	574.3	7.8%
General expenditures	276.9	-4.1%
Amortisations&Depreciations	18.5	-33.5%
Pre-provisioning profit	279.0	28.8%
Provisions	-143.7	-23.3%
Other income	31.0	-79.5%
Tax and others	-40.8	-5.2%
Net income	125.5	-8.8%

#### Solid Core banking business

evolution (8.6%) driven by the strong increase in Commissions (+18.1%) and the remarkable performance of the insurance business (+12.6%).

Significant cost reduction. General expenses decreases by an additional -4.1% leading to a Pre-provision operating profit that grows by almost 30%.

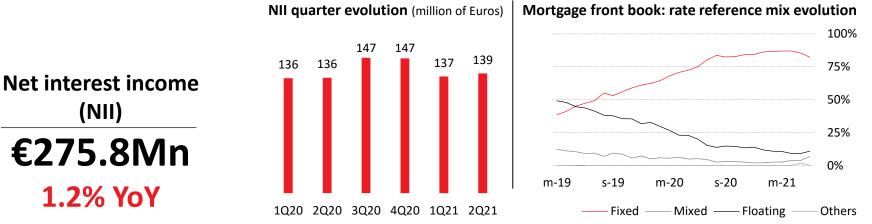
#### €144Mn are allocated to provisions,

maintaining the precautionary approach.

Decrease in **Net income** reflects the absence of the extraordinary income from the Depositary business sale recorded in the previous year.



### Top line performance



The rise in volumes together with the significant amount of fixed-rate loans (**89% of 2Q21** new production are fixed- rate) and the contribution of TLTRO financial benefit, help to impulse the Net interest income even though it continues to reap the impact of the severe 2020 Euribor repricing.



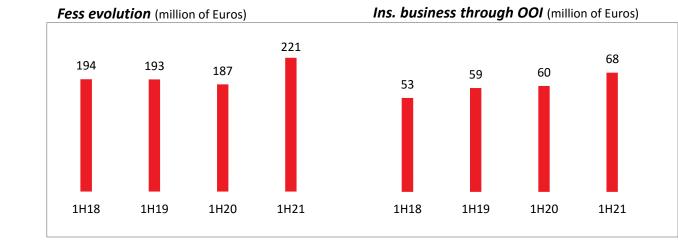
Top line performance

Net Fees+Ins.

business

€288.6Mn

+16.8% YoY



Strong growth in commissions (18.1%) which allows for further progress in income diversification.

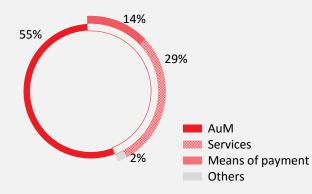
Significant increase of the insurance business (12.6%) with better performance than the sector in the main products.

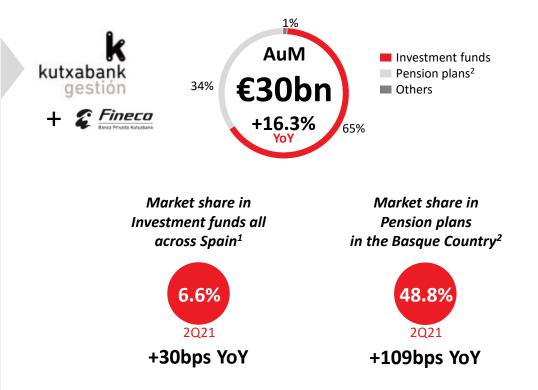


# Top line performance

A Fee-base very well supported by a business line with an excellent track record

Fees breakdown





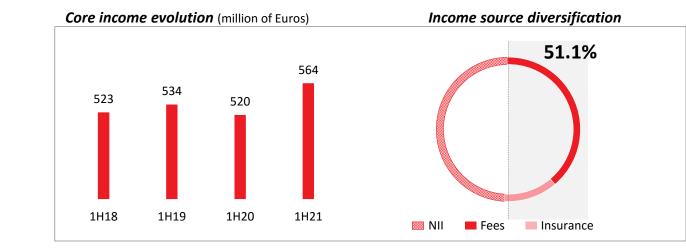
<sup>&</sup>lt;sup>1</sup>Source: Inverco.

<sup>2</sup> Pension plan includes c.€8.6bn of a specific pension product under Basque law. Source: Basque Federation of Voluntary Social Welfare Entities.



## Top line performance

Core banking business €564.4Mn +8.6% YoY

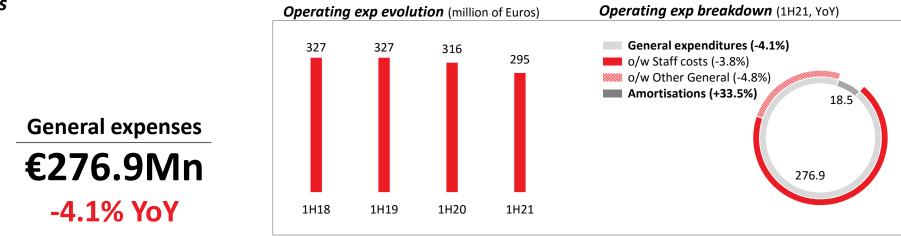


The income from Fees and Insurance business already account for more than 50% of the Core income.

Kutxabank **leads the sector** in terms of Commissions and bancassurance income to Total assets.








Focus on cost control with an additional cost reduction of €21Mn YtD vs 1H20.

Including amortisations, Operating expenses amounted to €295.4 million (-6.6% YoY).



# Cost of risk

#### Impairments and provisions breakdown (million of euros)



Provisioning at levels of 1H20, maintaining the strong exercise made this year, as a result of the traditional policy of prudence that characterizes the Group.



### **P&L** prospects

	FY20	FY21e	
Net interest income	566.4		Slight increase forecast for the banking business core
Net Fees+Ins. business	510.5		income: NII to fall at low-to-mid single digits following
Core banking business	1.076.9 •		the negative trend in short-term rates and despite the growth expected in lending volumes. On the other hand,
Income from equity instr.&equity method	64.9		fees are expected to grow and absorb the above impact.
Trading income	0.8		
Other operating income	61.5		
Gross margin	1.204.0		
General expenditures	578.2		-3% savings are expected. Additional cost cutting effort
Amortisations&Depreciations	61.2	through new proces	ss rationalization and optimization initiatives.
Pre-provisioning profit	564.6	PPP to increase at n	nid-single digits
Provisions	346.3		The bank will keep reinforcing provisions in the face of
Other income	16.6		a foreseeable deterioration of NPEs. CoR will stand at
Tax and others	-54.6		around 30bp following the expected increase in — doubtful loans (c.€250 million). Extra provisions will
Net income	180.3	~ +10%	serve to further increase in foreclosed assets.

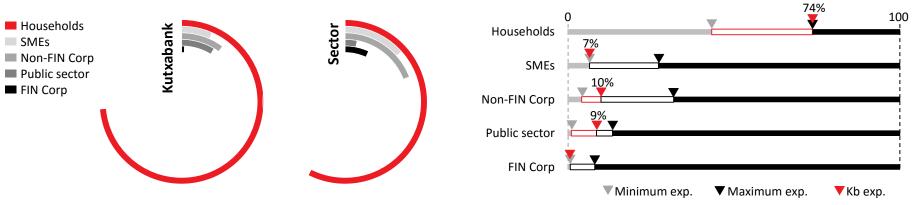
# 1H 2021 Fixed Income IP CONTENTS





### Credit exposure through the loan book

Clear bias towards the household segment, dominated by the secured financing



Loan book breakdown: Kutxabank vs Spanish sector (2Q20)

Kutxabank's loan book presents the sector highest exposure to households combined with the lowest NPL ratio (only 2.13%; -1.6pp vs sector average in this segment).



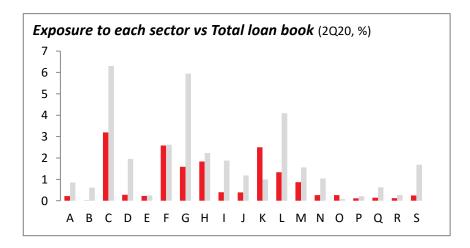
# Last EBA EU Transparency Exercise

# Credit exposure to Non-Financial corporates (NFC)

			Exp./Total
	Gross exp.	Exp./NFC	loan book
A Agriculture, forestry and fishing	100	1.32	0.22
B Mining and quarrying	3	0.04	0.01
C Manufacturing	1,461	19.28	3.23
D Electricity, gas, steam and air conditioning supply	127	1.68	0.28
E Water supply	103	1.36	0.23
F Construction	1,181	15.59	2.61
G Wholesale and retail trade	724	9.56	1.60
H Transport and storage	837	11.05	1.85
I Accommodation and food service activities	183	2.42	0.41
J Information and communication	179	2.36	0.40
K Financial and insurance activities	1,141	15.06	2.53
L Real estate activities	610	8.05	1.35
M Professional, scientific and technical activities	398	5.25	0.88
N Administrative and support service activities	119	1.57	0.26
O Public adm. and defence, compulsory social security	122	1.61	0.27
P Education	53	0.70	0.12
Q Human health services and social work activities	65	0.86	0.14
R Arts, entertainment and recreation	57	0.75	0.13
S Other services	113	1.49	0.25
Total loans and advances to NFC	7,577	100.00	16.77
of which SME	3,000		6.64

Kutxabank also contributes to the business network particularly in its key markets, employing a prudent approach that results in a more moderate exposure vs the sector average reflected in essentially all sectors of activity.



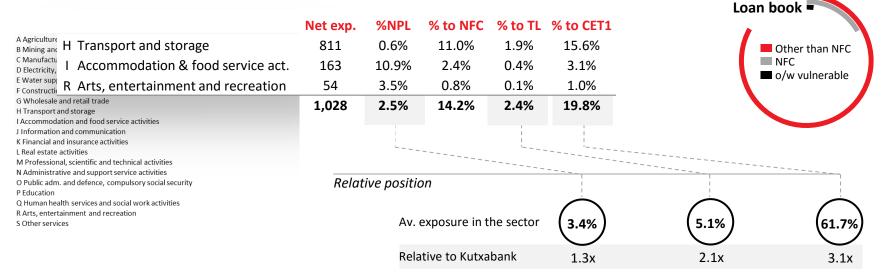




#### Focus on the potentially most vulnerable sectors

Within the upcoming stress test methodology, the ECB has identified a set of sectors as those most exposed to the coronavirus crisis. These sectors can be grouped into three categories according to the official EBA statements.

#### Credit risk exposure to most affected sectors by the COVID crisis (2Q20; million of Euros)





### Focus on the potentially most vulnerable sectors

Evolution of the exposure to most affected sectors by the COVID crisis (2Q20 vs 2Q21; million of Euros)

	Net	exp.		Var.	N	PL	١	/ar.	NPL%	Cov%	<b>Guaranteed</b> <sup>1</sup>
	2Q20	2Q21		ΥοΥ	2Q20	2Q21	١	ſοY	2Q21	2Q21	2Q21
H Transport and storage	811	1152		341	5	4		-1	0.4%	731.7%	1.8%
I Accommodation & food service act.	163	160	▼	-3	20	25		5	14.4%	56.8%	13.0%
R Arts, entertainment and recreation	54	43	▼	-11	2	3		1	5.5%	379.0%	23.0%
	1,028	1,355		31.8%	27	32		5	2.4%	174.1%	4.0%

Net exposure to most vulnerable sectors remains subdued. NPLs in these sectors increased only by 5 million YoY.

For this sub-portfolio as a whole, the NPL ratio is 2.4%, while coverage ratio stands at 174% in 2Q21.

4.0% of this portfolio has been granted with guarantees, through different available state and regional guarantee lines.

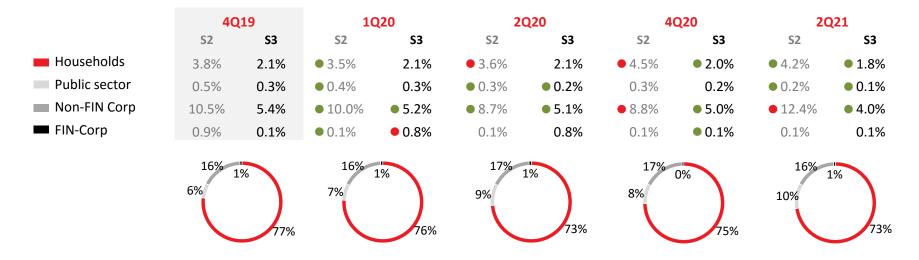
Out of these sector categories, *Arts, entertainment and recreation* stands out for its greater use of guaranteed financing (almost 1 out of 4 euros is guaranteed).

<sup>&</sup>lt;sup>1</sup> Financing granted through different guarantee lines.



### Risk migration according to EBA official reporting templates

No significant deterioration all across business segments since the outbreak of the COVID crisis, except for the 0.7pp increase of stage 2<sup>1</sup> in Households in 4Q20 and the 3.6pp increase of stage 2<sup>1</sup> in NFC in 2Q21 after adopting a conservative approach towards those exposures that have been the object of some sort of COVID-aid extension. Credit exposure mix remains stable with a 6.4% YoY growth.



<sup>1</sup> This category includes transactions for which a significant increase in credit risk has been identified since initial recognition. The impairment loss allowance for instruments of this kind is calculated as the lifetime expected credit losses of the transaction that result from possible default events.



# Coronacrisis update 2021m6: Financing granted through guarantee lines

The Group is providing financing to self-employed and SMEs through different guarantee lines.

#### Main guarantee programs



#### ICO lines

€100bn divided in 5 tranches
€1.295bn (1.3%) allocated to Kb
80% coverage for new transactions up to €1.5 million (70% for new loans > €1.5 million) and 60% for refinancing



Elkargi (Basque mutual guarantee society) €500 million line promoted by the Basque Government 100% coverage cost-less

(+Similar initiatives in Navarre –*Sonagar-,* Andalusia –*Garantía-* and rest of the country – *Iberaval-*)

	Amount	Guaranteed
	granted	vs total
(million of Euros)	through	exposure in each sector
A Agriculture, forestry and fishing	5.9	6.2%
B Mining and quarrying	1.7	31.9%
C Manufacturing	145.1	10.1%
D Electricity, gas, steam and air conditioning supply	1.7	0.9%
E Water supply	3.0	5.1%
E Construction	47.2	4.5%
G Wholesale and retail trade	157.3	21.3%
H Transport and storage	21.0	1.8%
I Accommodation and food service activities	22.6	13.0%
J Information and communication	22.9	11.3%
K Financial and insurance activities	0.8	0.1%
L Real estate activities	11.1	1.7%
M Professional, scientific and technical activities	70.2	17.2%
N Administrative and support service activities	14.3	16.4%
O Public administration and defence, compulsory social sec.	0.1	0.0%
P Education	7.3	14.9%
Q Human health services and social work activities	11.3	17.8%
R Arts, entertainment and recreation	12.6	23.0%
S Other services	3.6	2.0%
TOTAL NFC	559.8	7.1%
Drawn down (%)	43.2%	
Pro-memo: Most impacted sectors by COVID (H+I+R)	56.3	4.0%



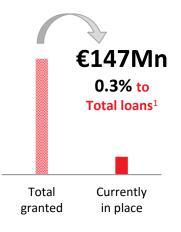


## *Coronacrisis update 2021m6: Moratorium measures applied in the loan book*

Besides the legal moratorium approved by the Spanish government the Group has also joined the initiative boosted by the industry. After reaching a peak slightly above €900Mn, the amount currently outstanding is **only €147Mn**, very far from market share in the underlying products



*Current portfolio (2Q21)* 

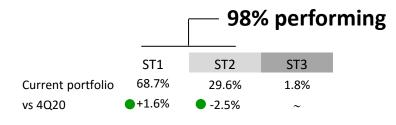




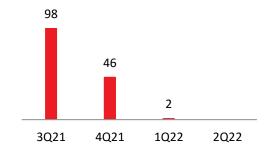
## *Coronacrisis update 2021m6: Moratorium measures applied in the loan book*

With a much lower exposure than the sector, the evolution shown by the operations is positive.

Payment behavior of current portfolio



#### **Outstanding by maturities** (million of Euros)





## Coronacrisis update 2021m6: Exposure to individuals. Focus on the potentially most vulnerable sectors

After this first phase of the crisis, potential defaults among individuals is also a concern

However, indirect exposure<sup>1</sup> to the most affected sector in the credit exposure to Households shows potential for greater resilience in the face of this worrying possible "second round"


- Subtotal COVID
- \_\_\_\_
- Manufacturing
   Services
- Health&social work
- Public adm.&defence
- Profess, scientific and tech
- Education
- Info&communication
- Rest of sectors

	$\overline{}$
:h.	

Most affected sectors			
(billion of euros)	Gross	% to HH	%NPL
Transport & storage	1.6	4.8%	2.1%
Accom. & food service act.	1.3	3.7%	4.6%
Arts, rec. & entmt act.	0.4	1.2%	1.5%
Subtotal COVID	3.3	9.8%	3.0%

<sup>1</sup> Sector of activity from which the main source of family income comes.

# *Real Estate exposure in detail (2Q21)*

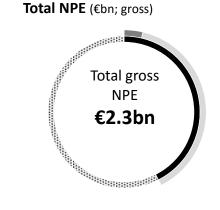


#### **Other Real Estate Owned (OREO)**

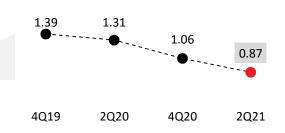
Fixed Income Investor Presentation August 2021 53



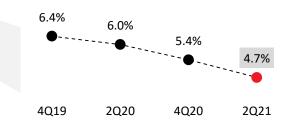
## Total Non-Performing Exposures in detail (2Q21)



	Gross	%	Cov%	NAV	
Foreclosed assets	1.33	57.5%	51.0%	0.65	
NPLs	0.98	42.5%	77.9%	0.22	
o/w RED	0.08	3.7%	31.1%	0.06	
o/w rest of NPLs	0.90	38.8%	82.4%	0.16	
TOTAL NPE	2.31	100.0%	62.5%	0.87	
To Total assets	3.5%			1.3%	
To Total loans+FA	4.7%			1.8%	



Texas ratio 31.3% -870bps vs 4Q19



# 1H 2021 Fixed Income IP CONTENTS

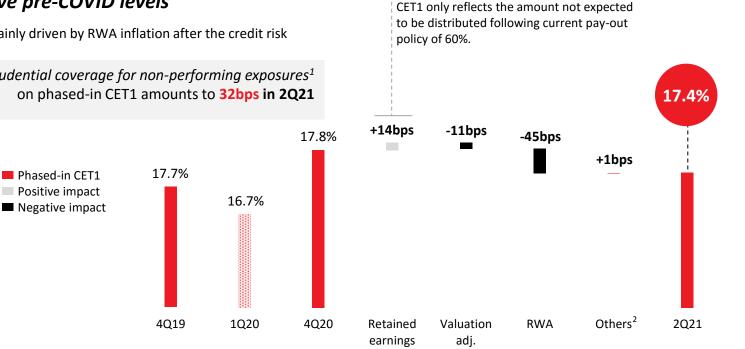




## Capital standing above pre-COVID levels

Slight decrease in CET1 ratio mainly driven by RWA inflation after the credit risk exposure growth.

> Impact of the prudential coverage for non-performing exposures<sup>1</sup> on phased-in CET1 amounts to 32bps in 2Q21



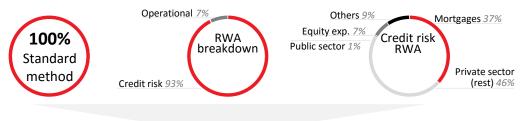
<sup>1</sup> Prudential Coverage of Non-Performing Exposures as a result of the implementation of the SSM recommendation applicable to all European Institutions under direct supervision of the SSM for the deduction from Solvency of the value of the legacy NPEs, according to a specific calendar ending in 2024.



# Robust capital position from every angle

**Total capital = CET1** AT1&T2 buffers fully available Phased-in ≈ Fully loaded Only 44bps difference

# RWA density above the average due to 100% use of the standard approach for calculating capital adequacy requirements



RWA	Leverage
density	ratio
48.0%	8.7%
2Q21	2Q21

Fixed Income Investor Presentation\_August 2021 57

#### SREP requirement

### Lowest P2R among Spanish banks

Kb offers the **highest capital ratios** combined with the **lowest risk profile** 

#### Pilar 2 Requirement 1.20%

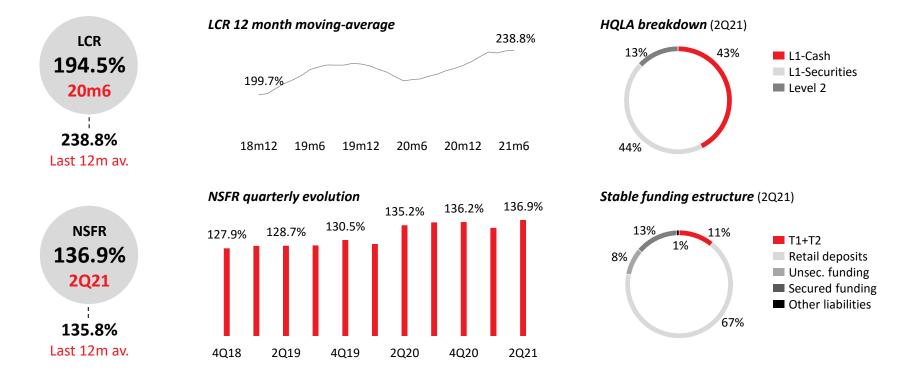
SREP CET1	Total capital
Requirement	Requirement
8.20%	<b>11.70%</b>

# **Outstanding capital buffers**

MDA	MREL
572bp	8.5%
CET1 to OCR	CET1 o/TLOF



## Strong liquidity ratios supported by a broad and stable retail deposit base



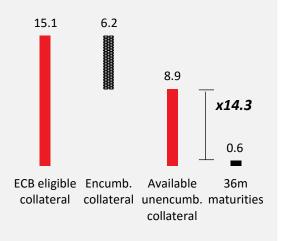


# Steady growth in already large liquidity buffers

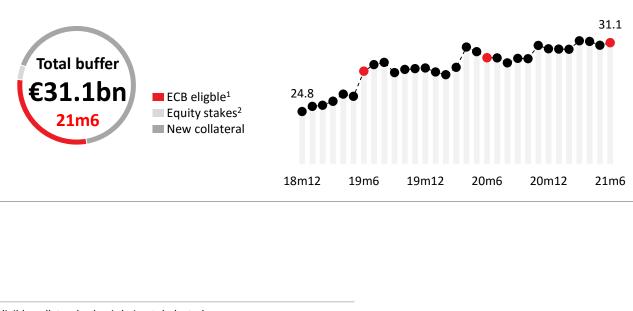
Solid and reliable business model resulting in a very comfortable liquidity position.

Available unencumbered collateral eligible for ECB covers 14x all debt maturities in the coming 3 years.

#### Available unencumbered collateral (€bn)



Total unencumbered liquidity buffer (€bn)



<sup>1</sup> ECB eligible collateral value is haircut deducted.

<sup>2</sup> Only listed AFS equity stakes.




## The absence of liquidity strains continues to generate significant net inflows

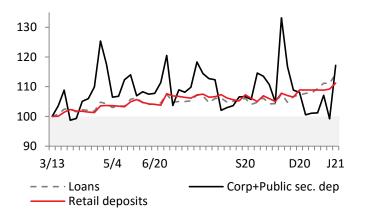
#### Commercial gap: no liquidity pressure

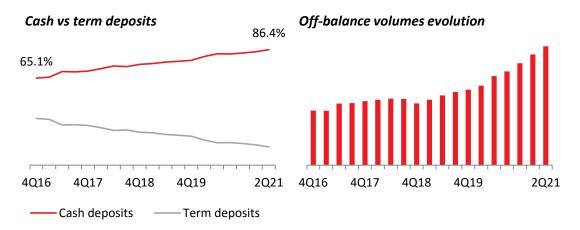
Most of the financing requested by Corp&Public sector has been used to build their own liquidity buffers. Despite the volatility in some segments all deposit trend is upward so far.

#### **Other dynamics**

Cash deposits continue to gain ground in a context of depressed interest rates. Increasing trend in On-balance deposits is also coupled with a steady growth of the Off-balance volumes.



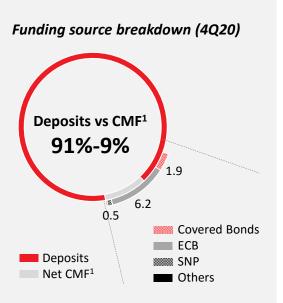


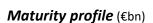


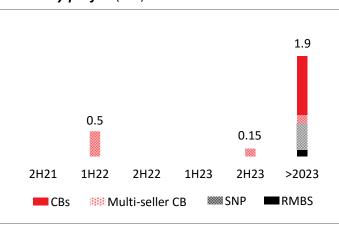


## No pressure arising from maturities in the short/medium run

Low reliance to capital markets thanks to a large and *sticky* Retail deposit base.







On December 10<sup>th</sup>, the ECB decided to launch three new quarterly targeted longer-term refinancing operations while recalibrating TLTRO III conditions by increasing by 10% the maximum borrowing allowance up to 55%.

Take-up increase up to current €6.2bn the bulk of the position matures in 2023

<sup>1</sup> Total outstanding capital markets funding, including ECB funding, is adjusted by the excess cash position including reverse repo net position. As at June 2021, total capital markets funding was €8.7bn vs €3.9bn excess cash position.



# Minimum requirement for own funds and eligible liabilities (MREL)

# SRB's decision formal communication

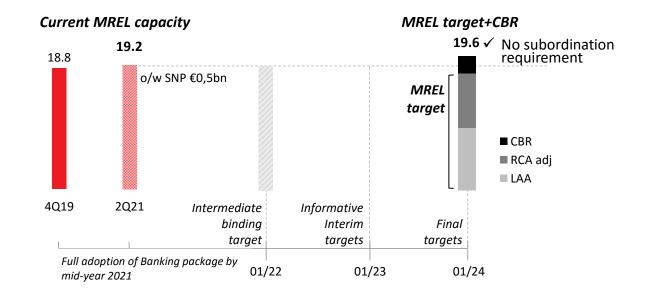
Kb has received from the BoS the formal communication regarding the MREL established by the Single Resolution Board (SRB).

According to this decision, from the 1/1/2024 Kb must maintain an amount of own funds and eligible liabilities at consolidated levels of at least 17.10% to its Total Risk Exposure Amount (TREA) and of 5.27% to its Leverage Risk Exposure (LRE).

Additionally, a binding intermediate target of 16.59% to TREA and 5.27% to LRE as of 1st January 2022 has been set in the said communication.

These requirements are aligned with the funding plan managed by the Group. Although current MREL capacity is already very close to binding targets, the Group will work on **building** sufficient management buffers in line with its business model and risk profile.

In the absence of subordination requirements, for that purpose, target instruments will comprise SP/SNP debt, for which Kb is able to offer **full investment grade credit ratings**.





# Kutxabank's Investor Relations Team

investor.relations@kutxabank.es

10 Portuetxe 20018, Donostia-San Sebastian

T. +34 943 001271/1233

www.kutxabank.com

30 Gran Vía 48009 Bilbao

