# **Kutxabank Mortgage Portfolio**



3Q2018

# **Disclaimer**

This document, its content, its annexes and/or amendments (the "Document") has been made up by Kutxabank, S.A. ("Kutxabank") for information purposes only and does not constitute, nor must it be interpreted as, an offer to buy or sell, any securities, futures, options or other financial instruments. None of the information contained in this Document constitutes a recommendation of investment, or legal, tax or any other type of advise and it should not be relied upon to make any investment or decision. Any and all the decisions taken by any third party as a result of the information contained in this Document, are the sole and exclusive risk and responsibility of that third party and Kutxabank shall not be responsible for any damages drove from the use of this document or its content.

The facts and opinions included are furnished as to the date of this Document and are based on Kutxabank's estimations and on sources believed to be reliable by Kutxabank but Kutxabank does not warrant its completeness, timeliness or accuracy. The facts, information and opinions contained in this Document are subject to changes and modifications.

This Document has at no time been submitted to the Comisión Nacional del Mercado de Valores (CNMV – the Spanish Stock Markets regulatory body) for approval or scrutiny. In all cases its contents are regulated by the Spanish law applicable at time of preparation, and it is not addressed to any person or legal entity located in any other jurisdiction. For this reason it may not necessarily comply with the prevailing norms or legal requisites as required in other jurisdictions.

This Document may contain declarations which constitute forward-looking statements and referents to Kutxabank's current intentions, believes or expectations regarding future events and trends which under no circumstances constitute a warranty as to future performance or results.

This Document has been furnished exclusively as information and it must not be disclosed, published or distributed without the prior written consent of Kutxabank. Any failure to observe this restriction may constitute a legal infraction which may be sanctioned by law.



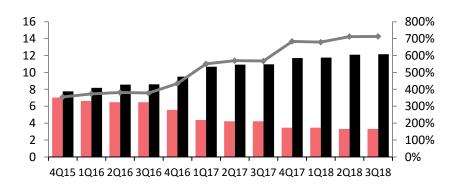
### Main figures

The Cédulas Hipotecarias of Kutxabank are collateralised by the Mortgage Cover Pool of the parent company Kutxabank S.A. This collateral is made up of the Mortgage Pools coming from the former Basque Savings Banks, and it does not include the Mortgage Pool of the subsidiary CajaSur Banco SAU.

**2019** 

		3010
Total portfolio	€Mn	23,680.9
Eligible portfolio	€Mn	19,338.8
Outstanding Cédulas	€Mn	3,321.5
Overcollateralization <sup>1</sup>	%	713.0
Additional Issuance Capacity	€Mn	12,149.5
Rating	M/S&P	Aa1/AA-
UCITS/CRR compliance		✓

Chart 1. Outstanding Cédulas Hipotecarias, additional issuance capacity and OC



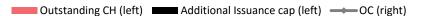
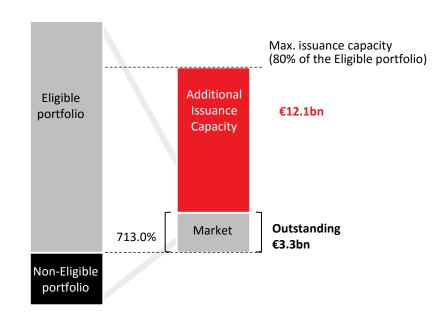


Chart 2. Additional Cédulas Hipotecarias issuance capacity



kutxabank

<sup>&</sup>lt;sup>1</sup> Total Portfolio to Outstanding CBs.

### **Covered Bond issuances**

COVERED BOND	3				Coupon			
ISIN	Issue date	Maturity date	Class	Nom./ Outstanding	type	Coupon	Currency	LCR status
ES0414100091	08/10/2010	08/10/2018	Bullet	200/200	FRN	Eur3m+200pbs	Eur	-
ES0415309022	14/10/2011	14/10/2019	Bullet	100/100	FRN	Eur3m+275pbs	Eur	-
ES0415308065	17/10/2011	17/10/2019	Bullet	75/75	FRN	Eur3m+300pbs	Eur	-
ES0443307055	30/03/2015	30/03/2020	Bullet	200/200	FRN	Eur3m+20pbs	Eur	-
ES0414100059	27/05/2010	30/09/2020	Bullet	100/100	Fixed	4,550%	Eur	-
ES0443307030	07/06/2013	07/06/2021	Bullet	50/50	FRN	Eur3m+175pbs	Eur	-
ES0443307048	27/05/2014	27/05/2021	Bullet	1.000/1.000	Fixed	1,75%	Eur	Level 1B
ES0443307063	22/09/2015	22/09/2025	Bullet	1.000/1.000	Fixed	1,25%	Eur	Level 1B
ES0443307022	21/05/2013	21/12/2026	Bullet	100/100	Fixed	3,68%	Eur	-

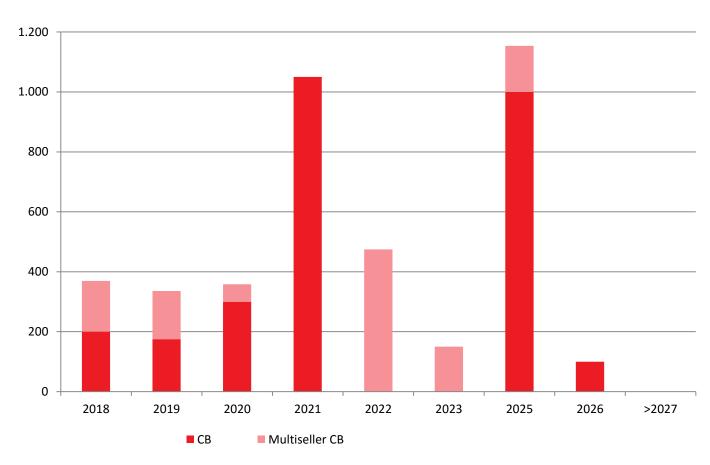
MULTISELLER CI	Н							
						Coupon		_
Name	ISIN	Issue date	Maturity date	Class	Kutxab/ Total <sup>1</sup>	type	Coupon	Currency
AyT CCG s5 B	ES0370148019	02/12/2003	02/12/2018	Bullet	169,4/2.100	Fixed	4,75%	Eur
AyT CC VIII sB AyT CCG s3	ES0312362017 ES0312298021	18/11/2004 14/12/2005	16/11/2019 12/12/2022	Bullet Bullet	80,5/1.000 96,7/1.400	Fixed Fixed	4,25% 3,75%	Eur Eur
AyT CCG s10	ES0312298096	23/10/2006	23/10/2023	Bullet	150/1.600	Fixed	4,25%	Eur



<sup>&</sup>lt;sup>1</sup>The total outstanding of the bond issued by the SPV.

### **Covered Bond issuances**

Chart 3. Maturity profile





### Spanish Covered Bond legal framework key aspects

**Overcollateralization:** Legal minimum of 25%. The total amount issued in force should not exceed 80% of the eligible Mortgage Portfolio.

Universe of assets: First rank residential and commercial mortgage loans. The mortgage cannot exceed the 60% of the value of the appraisal of the mortgaged property, except for the purposes of house construction, rehabilitation or purchase, in which it can be at most the 80% of the value of the appraisal of the mortgaged property. In addition, Covered Bonds may be backed up to a limit of 5% of the principal issued by substitute assets.

**Bankruptcy recourse:** The holders of the Notes will have the character of **creditors with special preference** against any other creditors, in relation to the total of the mortgages registered in favor of the issuer.

Supervision: Bank of Spain supervision

**Accounting record:** The issuer has a special accounting record of the mortgages that serve as collateral for Covered Bonds.



### Transparency



#### ECBC Label - HTT

- The Covered Bond Label is a quality Label which responds to a market-wide request for improved standards and increased transparency in the covered bond market
- Common Harmonised Transparency Template (HTT) across jurisdictions for all covered bond issuers which hold the Covered Bond Label, which facilitates investors' due diligence and cross-border comparison of data in a centralised way and in a comparable format.

Templates available on:

www.coveredbondlabel.com

www.kutxabank.com

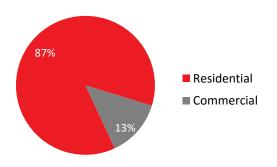


### Collateral overview

#### **TOTAL PORTFOLIO**

Total amount	€Mn	23,680.9
Number of loans	units	237,544
Number of borrowers	units	381,004
WALTV	%	56.99
WASeasoning	months	97.44
WAMaturity	years	19.82
WARate	%	1.01
WARate (floating rate only)	%	0.85
Arrears >90 days	%	5.88

Chart 4. Total portfolio: Residential vs Commercial.



#### Total portfolio breakdown

#### **RESIDENTIAL**

Total amount €	Mn 20,598.2
Number of loans u	nits 225,592
Number of borrowers u	nits 364,198
WALTV	% 55.57
WASeasoning mo	onths 97.54
WAMaturity	ears 21.27
WARate	% 0.90
WARate (floating rate only)	% 0.73
Arrears >90 days	% 3.12

#### **COMMERCIAL**

Total amount	€Mn	3,082.7
Number of loans	units	11,952
Number of borrowers	units	16,806
WALTV	%	66.50
WASeasoning	months	96.75
WAMaturity	years	10.20
WARate	%	1.76
WARate (floating rate only)	%	1.66
Arrears >90 days	%	24.27

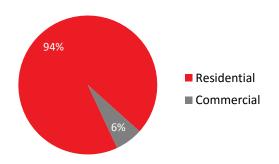


### Collateral overview

#### **ELIGIBLE PORTFOLIO**

Total amount	€Mn	19,338.8
Number of loans	units	202,256
Number of borrowers	units	322,507
WALTV	%	51.54
WASeasoning	months	96.63
WAMaturity	years	20.63
WARate	%	0.92
WARate (floating rate only)	%	0.75

#### Chart 5. Eligible portfolio: Residential vs Commercial.



#### Eligible portfolio breakdown

#### **RESIDENTIAL**

Total amount	€Mn	18,144.4
Number of loans	units	194,016
Number of borrowers	units	310,568
WALTV	%	52.46
WASeasoning	months	96.89
WAMaturity	years	21.16
WARate	%	0.88
WARate (floating rate only)	%	0.70

#### **COMMERCIAL**

Total amount	€Mn	1,194.4
Number of loans	units	8,240
Number of borrowers	units	11,939
WALTV	%	37.60
WASeasoning	months	92.65
WAMaturity	years	12.47
WARate	%	1.52
WARate (floating rate only)	%	1.48



### Breakdown

#### **BREAKDOWN BY TYPE OF PROPERTY**

TOTAL PORTFOLIO: €23,680.9 Mn

Chart 6 Total portfolio: Type of property.

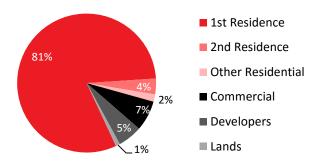
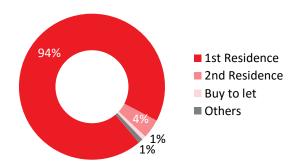


Chart 7. Total portfolio: Type of residential property.



#### ELIGIBLE PORTFOLIO: €19,338.8 Mn

Chart 8. Eligible portfolio: Type of property.

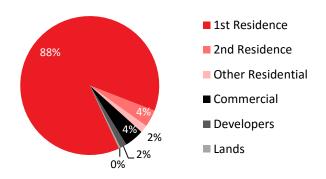
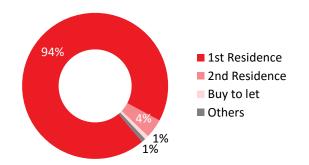


Chart 9. Eligible portfolio: Type of residential property.





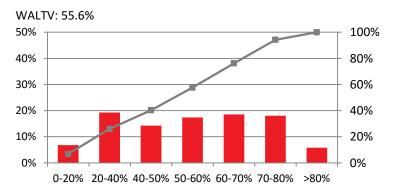
### Breakdown

•

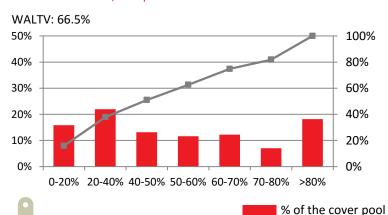
#### **BREAKDOWN BY LTV**

TOTAL PORTFOLIO: €23,680.9 Mn

#### Chart 10. Residential, total portfolio: LTV breakdown.



#### Chart 11. Commercial, total portfolio: LTV breakdown.



#### ELIGIBLE PORTFOLIO: €19,338.8 Mn

#### Chart 12. Residential, eligible portfolio: LTV breakdown.

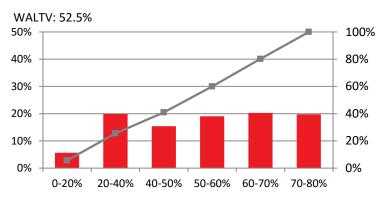
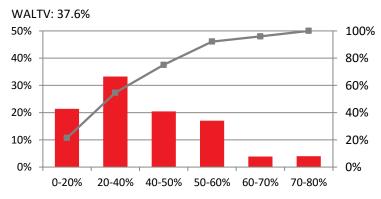
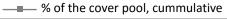


Chart 13. Commercial, eligible portfolio: LTV breakdown.







kutxabank

### Breakdown

#### **BREAKDOWN BY SEASONING**

TOTAL PORTFOLIO: €23,680.9 Mn

Chart 14. Residential, total portfolio: Seasoning breakdown (months).

WA Seasoning: 97.5

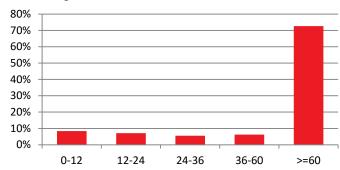
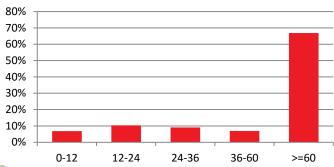


Chart 15. Commercial, total portfolio: Seasoning breakdown (months).

WA Seasoning: 96.8



ELIGIBLE PORTFOLIO: €19,338.8 Mn

Chart 16. Residential, eligible portfolio: Seasoning breakdown (months).

WA Seasoning: 96.9

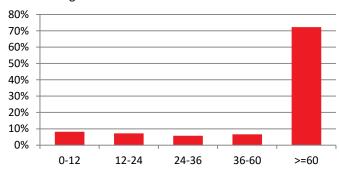
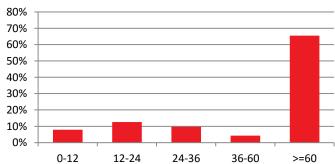


Chart 17. Commercial, eligible portfolio: Seasoning breakdown (months).

WA Seasoning: 92.6





### Breakdown

•

#### **BREAKDOWN BY MATURITY**

TOTAL PORTFOLIO: €23,680.9 Mn

Chart 18. Residential, total portfolio: Maturity breakdown (years).

WA Maturity: 21.3

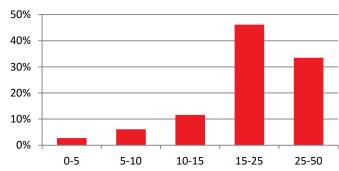
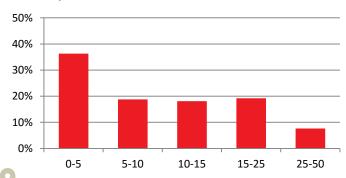


Chart 19. Commercial, total portfolio: Maturity breakdown (years).

WA Maturity: 10.2



ELIGIBLE PORTFOLIO: €19,338.8 Mn

Chart 20. Residential, eligible portfolio: Maturity breakdown (years).

WA Maturity: 21.2

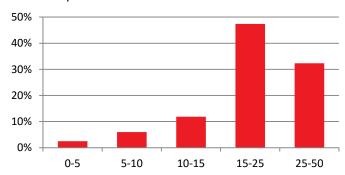
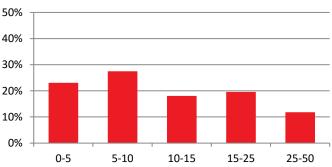


Chart 21. Commercial, eligible portfolio: Maturity breakdown (years).

WA Maturity: 12.5



Data as of 3Q2018.

kutxabank

### Breakdown

#### **BREAKDOWN BY SORT OF INTEREST RATE AND PAYMENT FREQ**

TOTAL PORTFOLIO: €23,680.9 Mn

Chart 22. Total portfolio: sort of interest rate.

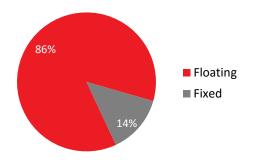
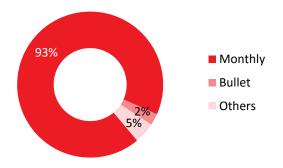


Chart 23. Total portfolio: payment frequency.



#### ELIGIBLE PORTFOLIO: €19,338.8 Mn

Chart 24. Eligible portfolio: sort of interest rate.

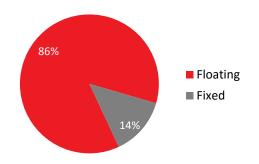
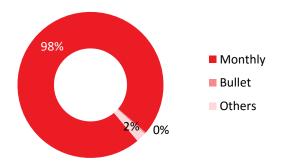


Chart 25. Eligible portfolio: payment frequency.



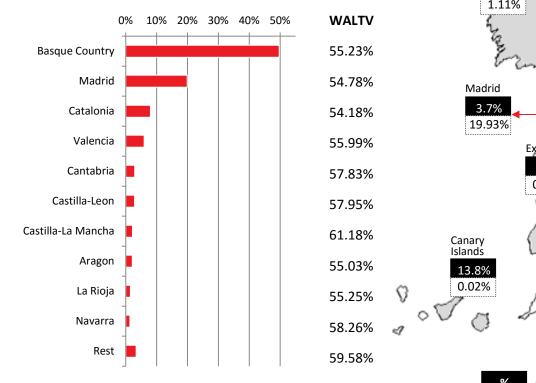


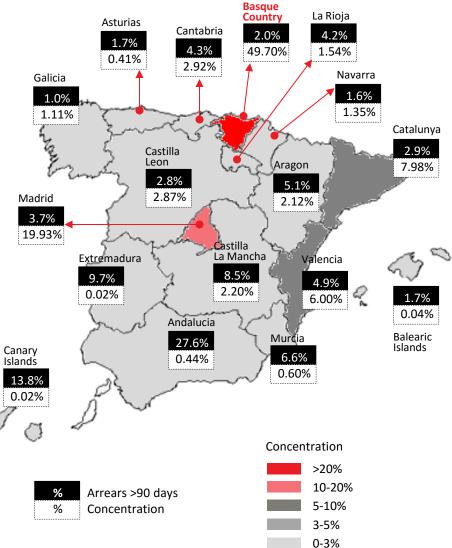
### Breakdown

#### **CONCENTRATION AND ARREARS**

**RESIDENTIAL PORTFOLIO** 

Chart 26. Concentration in the Residential portfolio, main regions.



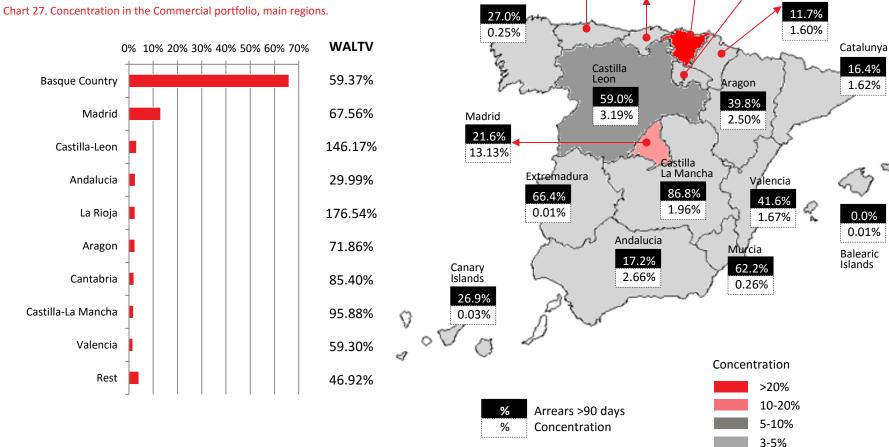




### Breakdown

#### CONCENTRATION AND ARREARS

**COMMERCIAL PORTFOLIO** 





Data as of 3Q2018.

0-3%

Basque Country

17.9%

66.01%

Cantabria

61.8%

2.12%

**Asturias** 

31.8%

0.03%

Galicia

La Rioja

66.1%

2.57%

Navarra

#### **CONTACTS**

Kutxabank's Investor Relations Team investor.relations@kutxabank.es
T. +34 943 001271/1233
www.kutxabank.com

10 Portuetxe, 20018, Donostia-San Sebastian (Spain)



